

Project name:

Fixture type:

Date:

4" Tunable White Koto™ IC Airtight Housing

120/277V AC/50-60Hz. Must be used with Tunable White Koto[™] LED Light Engines (ELK19TWD Series).

Features

- IC Airtight for direct contact with insulation.
- 120/277V AC/50-60Hz universal input voltage
- Smooth, flicker-free dimming and CCT tuning
- Dimmable to 0.1%, dim to dark
- E45KT10 (1000 lm, 14W) 4" Height
- E45KT12 (1250 lm, 18.3W) 5½" Height
- Control Modules Ordered Separately

Technical Details

Construction: Double Wall IC Rated for direct contact with insulation. For use in IC and Non-IC conditions. Up to 1100 lumens. Housing adjusts in frame to accommodate up to 1 1/2" ceiling thickness. Airtight housing with gasket to restrict airflow in accordance with ASTM E-283 air-tight requirements.

Installation: Designed for ceiling plenums where 2x6 joists or taller are used. High strength hanger bars can easily be nailed to joists. Suitable for T-grid and drop ceiling applications. See installation sheet for detailed information. For use with ELCO Tunable White Koto™ LED Light Engines (ELK19TWD Series)

Junction Box: Positioned to accommodate straight conduit runs. Two 3/4" knockouts, Seven 1/2" trade size conduit knockouts, One 3/8" knockout. Four Pry-out knockout slots for easy romex installation.

Hanger Bars: Pre Installed hanger bars with True Nail easy installation in regular lumber, engineered lumber, and Laminated Beams. Integral T-bar slots for easy installation in T-Bars. Spans up 24" and can be repositioned 90°. Score lines allow for tool-free hanger bar size reduction. Integral leveling flange allows for single-person installation while easily aligning the housings with the joists.

Electrical: Driver is rated for 120V and 277V input (120/277V). High Efficiency driver with a power factor > 0.95.

Driver Options:

- <u>Standard:</u> Integrated dual-channel 0-10V Dimming, no control module required
- <u>eldoLED</u>: Integrated dual channel 0-10V Dimming, no control module required
- <u>Control Ready</u>: For use with control module options, ethernet cables and connectors purchased separately
- Lutron: Integrated dual channel 0-10V Dimming, no control module required
- <u>AmbienTech:</u> Includes control module, compatible with AmbienTech ecosystem only

Dimmability: 3-in-1 dimming: Triac, ELV and 0-10V dimming in one driver. 0-10V dimming down to 5% with a compatible dimmer. Can be specified with Lutron drivers for 0.1% and 1% dimming. For a full list of dimmers refer to the Dimmer Compatibility List.

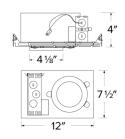
Listings: UL Listed for Damp Location and for Wet Location with select trims. UL Listed for Direct Contact with Insulation and Combustible Material. UL Listed for Feed Through.

Specifications

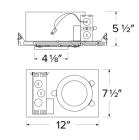
Wattage	14W - 18.3W
Lumens	1000 lm - 1250 lm
Voltage	120/277V AC
Dimmable	0-10V
Lamp Type	LED



E45KT10ICA Dimensions



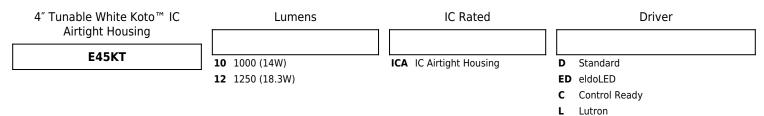
E45KT12ICA



Product Numbers

Item	Description	Lamp type	Lumens	Watts	Voltage	Dimming
E45KT10ICAD	IC Airtight Housing	LED	1000 lm	14W	120/277V AC	0-10V
E45KT12ICAD	IC Airtight Housing	LED	1250 lm	18.3W	120/277V AC	0-10V

Product Number Builder Example: E45KT10ICAD

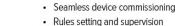


A AmbienTech



For use with Dedicated 2", 3" & 4" Koto Tunable White Housings





• Data gathering on usage, locations, users, time of day

Control Modules Features

- Automation based on users and sensors
- Firmware updates over the air

· Requires control ready housing

- Customizable and integration-ready APIs
- One Control Module can be connected to 1 50 drivers

Wireless Control Modules for Tunable White Koto™



- iOS app and Android app interface options
- Predictive Maintenance
- Ecosystem with sensors and switches, lamps and luminaires



ETW3SL

SILVAIR 🕴

- iOS app and web portal interface options
- Energy usage monitoring
- Ecosystem with sensors, switches

Wired Control Protocol for Tunable White Koto™



ETW3WZ

- iOS app, Android app, and web portal interface options
- Predictive Maintenance
- Ecosystem with sensors and switches, lamps and luminaires



- iOS app, Android app, and web portal interface options
- Energy usage monitoring
- Predictive Maintenance
- Ecosystem with sensors, switches, gateways

*Wired control devices required

.....



ETW3DL

- DALI-2 DT8 certified
- Two-channel control of color temperature and intensity
- Commission and manage lighting fixtures via DALI2 DT8 certified controller

Ĵ



0-10V Control Module is compatible with industry standard 0-10V, 1-10V current sourcing or current sinking wired control devices. The Control Module provides for two-channel control of color temperature and intensity



- Up to 50 drivers can be connected to a single control module in a single line daisy chain configuration (All drivers are hard wired into a single group, controlled by a single control module)
- Provides additional flexibility with the electrical connection architecture

Requires Control Ready Housing Option. One Control module can control 1 - 50 housings *Control Modules Order Separately

For use with Dedicated 4" Tunable White Koto™ IC LED Housings



L45

L46

L47

L49

L51

Hex Louver

Linear Lens

Spread Louver

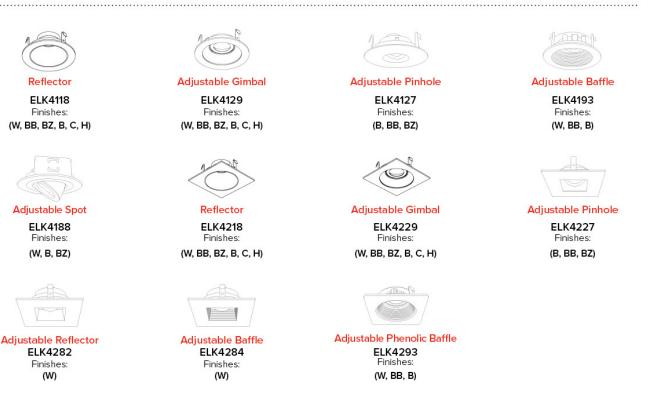
Frosted Lens

Color Shifter

Koto[™] LED Module

ACCESSORIES PRODUCT NUMBER BUILDER Koto[™] LED Color Beam Angle Module Temperature ELK19 Lens Snoot EP731C 18º Lens L50W White TWD 2700K - 5000K (blank) 38° lens (Standard) 25º Lens EP732C L50B Black T41D 1800K - 4000K -S 18° lens EP733C 38º Lens 60º Lens EP734C **Tunable White** T62D 2700K - 6500K -N 25° lens *EP732C, EP733C, EP734C Included Koto[™] LED Module -W 60° lens ELK19 **Secondary Optics**

4" Pex™ Twist-On Trims



*Finishes: **W** - All White, **BB** - All Black, **BZ** - All Bronze, **B** - Black Reflector w/White Ring, **C** - Chrome Reflector w/White Ring, **H** - Haze Reflector w/White Ring

For use with Dedicated 4" Tunable White Koto™ IC LED Housings



4" Pex™ Trimless





Round Spackle Frame Only EL4SFR



Round Smooth Reflector

ELK408 Finishes: (W, B, BZ, H)



Adjustable Reflector with Spackle Frame ELK430 Finishes: (W, B, BZ, H)



Sq. Spackle Frame EL4SFS



Adjustable Baffle with Spackle Frame ELK434 Finishes: (W, B, BZ)



Sq. Smooth Reflector ELK445 Finishes: (W, B, H)



Reflector ELK415 Finishes: (W, B, BZ, H)



Sq. Adjustable Reflector ELK459 Finishes: (W, B, H)

4" Flush Mount Trim Adaptors



Round Flush Mount

EL4FMR For use with ELK41 & Unique[™] Trims



Square Flush Mount

EL4FMS For use with ELK42 Trims

For use with Dedicated 4" Tunable White Koto™ IC LED Housings



4" Flexa[™] Twist-On Trims





Round Reflector

ELK4721 Finishes: (WW, BB, BZBZ, BW, CC, CW, HW, CN)



Round Baffle ELK4723 Finishes: (WW, BB, BZBZ, BW)



Square Reflector ELK4741

Finishes: (WW, BB, BZBZ, BW, HW)



ELK4743 Finishes: (WW, BB, BZBZ, BW)



Adjustable Square Reflec-



*Finishes: W - All White, WW - All White, B - Black, BB - All Black, BZ - All Bronze, CC - All Chrome, BZBZ - All Bronze, BW - Black Reflector w/White Ring, CW - Chrome Reflector w/White Ring, CN - Chrome Reflector w/Nickel Ring, HW - Haze Reflector w/White Ring

4" Accessories



* Requires access from above

FIREENCL 20 3/8" L x 14 3/8" W FIREENCL-S Shallow, 16" L x 14 3/8" W

3⁄4" W x 16' L

```
2042 E. Vernon Ave., Vernon, CA 90058 • Tel (323) 231-2600 Fax (323) 231-3200 • elcolighting.com
© ELCO Lighting 2023. All rights reserved • Rev. 22 Nov 2022 • ELCO Lighting reserves the right to make specification and design changes without notice.
```