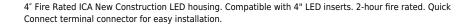


Project name:	
Fixture type:	
Date:	

# 4" LED Fire Rated New Construction IC Airtight Housing



**Specifications** 

Wet Location UL Listed

Damp Location UL Listed

120/277V

Wattage

Voltage



#### **Features**

- IC Airtight for direct contact with insulation.
- UL Listed for 2-Hour Fire Resistance to meet and exceed strict fire safety codes.
- Integrated Non-combustible insulation acts as a sound barrier minimizing sound transfer between floors.
- · Meets Title 24 requirements.
- STC/IIC Sound Rated
- Trims and inserts sold separately.
- 14W MAX.
- Heigh: 6 7/8"

## Technical Details

#### Construction:

- Double wall IC rated for direct contact with insulation. For use in IC and non-IC conditions.
- Housing adjusts in frame to accommodate up to 1 1/2" ceiling thickness.
- Airtight housing with gasket to restrict airflow in accordance with ASTM E-283 air-tight requirements.

#### Installation:

- Designed for ceiling plenums where 2x8 joists or taller are used.
- High strength hanger bars can easily be nailed to joists.
- Suitable for T-grid and drop ceiling applications.
- See installation sheet for detailed information.

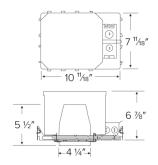
**Junction Box:** Positioned to accommodate straight conduit runs. Two 3/4" knockouts, Seven 1/2" trade size conduit knockouts, One 3/8" knockout. Four Pry-out knockout slots for easy romex installation.

**Hanger Bars:** Pre Installed hanger bars with True Nail easy installation in regular lumber, engineered lumber, and Laminated Beams. Integral T-bar slots for easy installation in T-Bars. Spans up 24" and can be repositioned 90°. Score lines allow for tool-free hanger bar size reduction. Integral leveling flange allows for single-person installation while easily aligning the housings with the joists.

**Emergency Battery Pack:** Optional 90 minute battery pack available with test indicator switch. Note that double wall housings require Access From Above Ceiling for Battery Maintenance.

**Listings**: UL Listed for Damp Location and for Wet Location with select trims. UL Listed for Direct Contact with Insulation and Combustible Material. UL Listed for Feed Through. Sound rated. STC Rating 50-55.

#### **Dimensions**



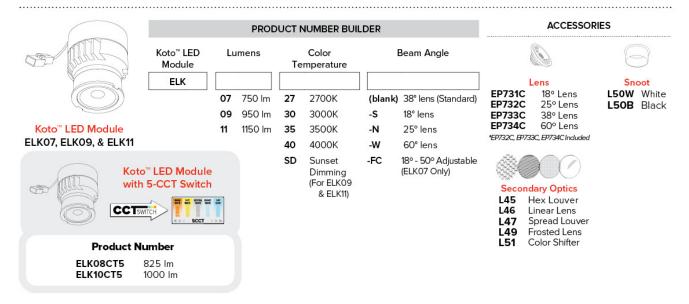
#### **Product Numbers**

Item	Watts	Voltage	
EL48FICA	14W	120/277V	



For use with Dedicated 4" IC LED Housings

#### Koto<sup>™</sup> LED Module



# **4"** Pex™ Twist-On Trims



\*Finishes: W - All White, BB - All Black, BZ - All Bronze, B - Black Reflector w/White Ring, C - Chrome Reflector w/White Ring, H - Haze Reflector w/White Ring



For use with Dedicated 4" IC LED Housings

# 4" Flush Mount Trim Adaptors



Round Flush Mount

EL4FMR For use with ELK41 & Unique™ Trims



Square Flush Mount

EL4FMS
For use with
ELK42 Trims

### 4" Flexa™ Twist-On Trims



Round Reflecto

ELK4721 Finishes: (WW, BB, BZBZ, BW, CC, CW, HW, CN)



Round Baffle

ELK4723 Finishes:

(WW, BB, BZBZ, BW)



Square Reflector

ELK4741 Finishes:

(WW, BB, BZBZ, BW, HW)
\*Not for Remodel Housing



Square Baffle

ELK4743 Finishes:

(WW, BB, BZBZ, BW)
\*Not for Remodel Housing

\*Finishes: **W** - All White, **WW** - All White, **B** - Black, **BB** - All Black, **BZ** - All Bronze, **CC** - All Chrome, **BZBZ** - All Bronze, **BW** - Black Reflector w/White Ring, **CW** - Chrome Reflector w/White Ring, **CN** - Chro



For use with Dedicated 4" IC LED Housings

## 4" LED Light Engines



#### Round Reflector

CAT NO.	SPECIFICATIONS
EL41527W	10W, 800 lm, 2700K
EL41530W	10W, 850 lm, 3000K
EL41535W, BZ	10W, 900 lm, 3500K
EL41540W	10W, 900 lm, 4000K
EL41550W	10W, 950 lm, 5000K
EL415CT5W, BB, BZ	12W, 850 lm, 2700K - 5000K



#### Round Baffle

CAT NO.	SPECIFICATIONS	
EL41027W	10W, 800 lm, 2700K	
EL41030W	10W, 850 lm, 3000K	
EL41035W	10W, 900 lm, 3500K	
EL41040W	10W, 900 lm, 4000K	
EL410CT5W, BB	12W, 850 lm, 2700K - 5000K <b>CCT</b> SWITCH	>
EL41230W	14W, 1000 lm, 3000K HIGHLUMEN -	
EL412CT5W	14W, 1000 lm, 2700K - 5000K CCTswitch	>



#### Round Reflector

CAT NO.	SPECIFICATIONS
EL41727C, H	14W, 1000 lm, 2700K
EL41730W, C	14W, 1000 lm, 3000K
EL41735C, H	14W, 1000 lm, 3500K
EL41740W, C, H	14W, 1000 lm, 4000K
EL417CT5W, H	14W, 1000 lm, 2700K - 5000K CCTSWICH
EL427CT5W, BB	12.5W - 18W, 1000 - 1500 lm
LUMEN Switch	2700K - 5000K CCTWICH





#### **Round Reflector**

CAT NO.	SPECIFICATIONS
EL415SDW, BZ	10W, 700 lm, Sunset
EL410SDW, BZ	10W, 700 lm, Sunset



#### Square Reflector

CAT NO.	SPECIFICATIONS
EL442CT5W	11W, 850 lm, 2700K - 5000K
EL442CT3BB,BZ	11W, 750 lm, 2700K - 3500K



#### Square Baffle

CAT NO.	SPECIFICATIONS
EL44127W	10W, 750 lm, 2700K
EL441CT3BZ	10W, 750 lm, 2700K - 3500K CCTSWTCH
EL441CT5W	10W, 750 lm, 2700K - 5000K CCTswitch



#### **Round Gimbal**

CAT NO.	SPECIFICATIONS
EL41627W	9W, 620 lm, 2700K
EL416CT5W, B, BZ	9W, 650 lm, 2700K - 5000K CCTswitch



#### Square Gimbal

CAT NO.	SPECIFICATIONS
EL446CT5W, B, BZ	11W, 700 lm, 2700K - 5000K <b>CCT</b> SWITCH
EL446HLCT5W	12W, 1000 lm, 2700K - 5000K CCTSWITCH
HIGHLLIMEN :	



#### Round Baffle Gimbal

CAT NO.	SPECIFICATIONS
EL41427W	10W, 625 lm, 2700K
EL41435W	10W, 675 lm, 3500K
EL414CT5W, B	12W, 650 lm, 2700K - 5000K CCTSWITCH



#### Round Pull Down Adjustable

CAT NO.	SPECIFICATIONS
EL49727W, B, BZ	12.6W, 840 lm, 2700K
EL49730W, B, BZ	12.6W, 840 lm, 3000K



#### Square Pull Down Adjustable

CAT NO.	SPECIFICATIONS
EL44727W, B, BZ	12.6W, 840 lm, 2700K
EL44730W, B, BZ	12.6W, 840 lm, 3000K



## Round Pull Down Adjustable (2nd Generation)

CAT NO.	SPECIFICATIONS				
EL49727W2, BZ2	11W, 950 lm, 2700K				
EL49730W2, BZ2	11W, 950 lm, 3000K				

\*Finishes:  $\mathbf{W}$  - All White,  $\mathbf{B}$  - All Black,  $\mathbf{BZ}$  - All Bronze,  $\mathbf{C}$  - Chrome w/White Ring,  $\mathbf{H}$  - Haze w/White Ring



For use with Dedicated 4" IC LED Housings

## 4" Ply™ 120/277V LED Inserts



EL475CT5D Finishes: (W, H, BB, HW)



#### **Round Insert**

EL49530D Finishes: (W)

\*Finishes: W - All White, BB - All Black, H - All Haze, HW - Haze w/White Ring

\*Must be used with PLY"\* Housings for 0-10V dimmability (EL490ICDXA, EL490RICDXA, EL492ICDXA, EL492RICDXA). With non-ply housing this is non-dimmable, 120-277V input only.

30D

# 4" Ply™ 120/277V Adjustable LED Inserts



Round Adjustable Gimbal

**EL414** Finishes: (DXW, DXB)



Round Adjustable Insert

EL497 Finishes: (DXW, DXB, DXBZ DXN)



Square Adjustable Insert

EL447 Finishes: (DXW, DXB, DXBZ DXN)



ACCESSORIES

Interchangeable Lens

(For EL497 & EL447 Series only)

20° Beam EP710C 60° Beam EP712C

Finish

	PRODUCT NUMBER BUILDER			
/ Adjustable LED Inserts	Style	Color To		

4" 120/27/V Adjustable LED Inserts
EL4

14 Adjustable Gimbal 97 Round Adjustable 47 Square Adjustable

Color Temperature 27D 2700K

3000K

All White DXW DXB All Black DXBZ All Bronze DXBN All Nickel

## 4" Accessories



**Emergency Battery Backup** 

CAT NO. SPECIFICATIONS KEM-LD5 8W, 120/277V



Fire Cover

SPECIFICATIONS CAT NO. **FIRECVR** 9 3/4" H x 17" O.D.



Fire Enclosure

CAT NO. SPECIFICATIONS **FIREENCL** 20 %" L x 14 %" W

FIREENCL-S Shallow, 16" L x 14 3/8" W



Mica Fire Tape

CAT NO. SPECIFICATIONS FIRETAPE 3/4" W x 16' L



For use with Dedicated 4" IC LED Housings

## **4"** Ply™ 120/277V LED Inserts



Round Inser

EL495 Finishes: (DW, DHW, DCW)

PRODUCT NUMBER BUILDER					
4" 120/277V LED Inserts	Color Temperature		Finish		
EL495					
	30	3000K (800 lm)	DW	All White	
	35	3500K (850 lm)	DHW	Haze w/White Ring	
	40	4000K (900 lm)	DCW	Chrome w/White Ring	

\*Must be used with PLY™ Housings for 0-10V dimmability (EL490ICDXA, EL490RICDXA, EL492ICDXA, EL492RICDXA). With non-ply housing this is non-dimmable, 120-277V input only.

# **4"** Ply™ 120/277V Adjustable LED Inserts



Round Adjustable Gimbal

EL414 Finishes: (DXW, DXB)



Round Adjustable Insert

EL497 Finishes: (DXW, DXB, DXBZ DXN)



Square Adjustable Insert

EL447 Finishes: (DXW, DXB, DXBZ DXN)





Interchangeable Lens (For EL497 & EL447 Series only)

**EP710C** 20° Beam **EP712C** 60° Beam

PRODUCT NUMBER BUILDER							
4" 120/277V Adjustable LED Inserts	Style		Color Temperature		Finish		
EL4							
	14	Adjustable Gimbal	27D	2700K	DXW	All White	
	97	Round Adjustable	30D	3000K	DXB	All Black	
	47	Square Adjustable			DXBZ	All Bronze	
					DXBN	All Nickel	

\*Must be used with PLY™ Housings for 0-10V dimmability (EL490ICDXA, EL490RICDXA, EL492ICDXA, EL492RICDXA).
With non-ply housing this is non-dimmable, 120-277V input only.