

Project name:	
Fixture type:	
Date:	

# 6" Remodel Dedicated IC Airtight Housing



## **Features**

- IC Airtight for direct contact with insulation.
- Meets Title 24 requirements. ENERGY STAR® Certified.
- Trims and inserts sold separately.

## Specifications

Wattage	24W	
Voltage	120/277V	
Damp Location Listed		

## **Technical Details**

### Construction:

- Single wall IC rated for direct contact with insulation, for use in IC or non-IC conditions.
- Housing adjusts in frame to accommodate up to 1 1/4" ceiling thickness.
- · Airtight housing with gasket to restrict airflow in accordance with ASTM E-283 air-tight requirements.
- · Steel housing for greater heat dissipation. Stamped galvanized steel frame.

**Installation:** Designed for ceiling plenums where 2x8 joists or taller joists are used. Maximum hole cutout is 6 1/2". Suitable for T-grid and drop ceiling applications. See installation sheet for detailed information.

**Junction Box:** Positioned to accommodate straight conduit runs. Seven 1/2" trade size conduit knockouts, four 3/4" knockouts with pry-out slots. 4 Romex pryouts with strain relief.

### **Electrical:**

- Input Voltage: 120V AC.
- · Inherently protected.

Trims: Compatible with ELCO 6" LED Inserts.

### Dimmability:

Dimmability based on lamp.

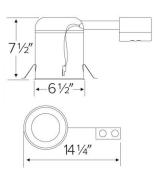
Lamp: Designed for use with ELCO 6" LED inserts, LED modules, or PSA37 with 6" MR16 trims.

### Listings

- UL Listed for Damp Location.
- · UL Listed for Wet Location with select trims.
- · UL Listed for Feed Through.
- UL Listed for Direct Contact with Insulation and Combustible Material.
- Airtight per ASTM E-283.
- Install a JA8-2016-E lamp/luminaire for Title 24 Compliance.

**Warranty:** ELCO Lighting warrants products will be free from defects in materials and workmanship for a period of 3 years.

## **Dimensions**



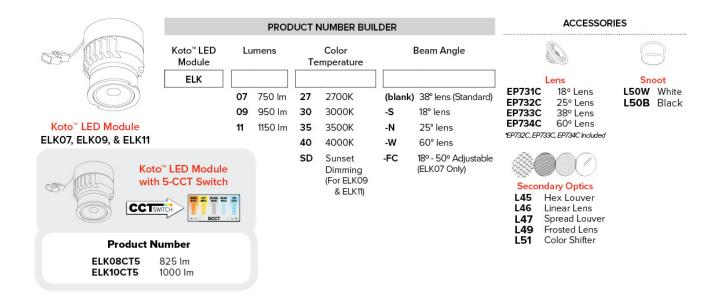
## **Product Numbers**

Item	Watts	Voltage
EL770RICA	24W	120/277V

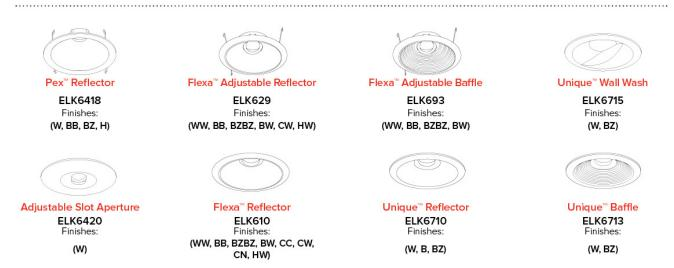


For use with Dedicated 6" IC LED Housings

## Koto™LED Module



## 6" Twist-On Trims



\*Finishes: **W** - All White, **WW** - All White, **B** - Black, **BB** - All Black, **BZ** - All Bronze, **CC** - All Chrome, **BZBZ** - All Bronze, **BW** - Black Reflector w/White Ring, **CW** - Chrome Reflector w/White Ring, **CN** - Chro



For use with Dedicated 6" IC LED Housings

## 6" LED Light Engines



#### Round Builder Reflector Insert

CAT NO.	SPECIFICATIONS
EL65527W	10W, 800 lm, 2700K
EL655CT5W	10W, 700 lm, 2700K - 5000K <b>CCT</b> switch



#### Round Reflector

CAT NO.	SPECIFICATIONS
EL61527W, BZ	10W, 800 lm, 2700K
EL61530W	10W, 850 lm, 3000K
EL61535W	10W, 900 lm, 3500K
EL61540W	10W, 900 lm, 4000K
EL61550W	10W, 950 lm, 5000K
EL615CT5W, BB, BZ	12W, 850 lm - 880 lm, 2700K - 5000K <b>CCT</b> swice



#### Round Reflector

CAT NO.	SPECIFICATIONS
EL61740W	14W, 1100 lm, 4000K
EL617CT5W	17W, 1100 lm, 2700K - 5000K CCTswitch
	2700K - SOUCK CC ISMITCH



## Round Reflector

CAT NO.	SPECIFICATIONS
EL62727W	20W, 1400 lm, 2700K
EL627CT5W	20W, 1400 lm, 2700K - 5000K CCTSWITCH



## Round Deep Reflector

	10
CAT NO.	SPECIFICATIONS
EL62527W, C, H	14W, 1000 lm, 2700K
EL62530C, H	14W, 1000 lm, 3000K
EL62535C, H	14W, 1100 lm, 3500K
EL62540C, H	14W, 1200 lm, 4000K
EL625CT5W, H	15W, 1000 lm, 2700K - 5000K



## DIMS TO WARM Round Reflector

CAT NO.	SPECIFICATIONS
EI 615SDW B7	10W 750 lm Sunset



### **Round Baffle**

CAI NO.	SPECIFICATIONS
EL61027W	9W, 800 lm, 2700K
EL61030W	9W, 850 lm, 3000K
EL61040W	9W, 900 lm, 4000K
EL610CT5W, BB	12W, 880 lm, 2700K - 5000K CCTSWICH



## Round Baffle

CAT NO.	SPECIFICATIONS
EL61140W	14W, 1200 lm, 4000K
EL611CT5W	14W, 1200 lm, 2700K - 5000K



## Round Baffle

CAT NO.	SPECIFICATIONS
EL612CT5W	20W, 1400 lm, 2700K - 5000K CCTSWITCH

<sup>\*</sup>Finishes: W - All White, BB - All Black, BZ - All Bronze, C - Chrome w/White Ring, H - Haze w/White Ring



For use with Dedicated 6" IC LED Housings

## 6" LED Light Engines



## Round Adjustable Gimbal

CAT NO.	SPECIFICATIONS
EL61327W, B	17W, 1100 lm, 2700K

EL61330W, B



#### Round Gimbal

SPECIFICATIONS

CAT NO.

13W, 950 lm, 2700K-3500K <b>CCT</b> switch
13W, 1000 lm, 2700K - 5000K CCTswich



## Round Deep Baffle

CAT NO.	SPECIFICATIONS
EL62127W	14W, 1000 lm, 2700K
EL621CT5W	15W, 1000 lm, 2700K - 5000K CCTSWITCH



17W, 1100 lm, 3000K

## Square Reflector

CAT NO.	SPECIFICATIONS
EL662CT5W	16W, 1300 lm, 2700K - 5000K <b>CCT</b> SMTCH



## Square Baffle

CAT NO.	SPECIFICATIONS
EL661CT5W	16W, 1300 lm, 2700K - 5000K <b>CCT</b> SWITCH



## Round Pull Down Adjustable

CAT NO.	SPECIFICATIONS
EL69727W, B, BZ,	12.6W, 800 lm, 2700K
EL69730W.B. BZ.	12.6W. 840 lm. 3000K



## Round Pull Down Adjustable (2nd Generation)

CAT NO.	SPECIFICATIONS
EL69727W2, BZ2	11W, 950 lm, 2700K
EL69730W2, BZ2	11W, 950 lm, 3000K



## Round Adjustable Reflector PAR30 Gimbal

CAT NO.	SPECIFICATIONS
EL377CT5W, B, C	15W, 1050 lm, 2700K - 5000K CCTSWTCH



## Round Adjustable Baffle PAR30 Gimbal

CAT NO.	SPECIFICATIONS
EL376CT5W, B,	15W, 1050 lm, 2700K - 5000K <b>CCT</b> switch



## Round Adjustable Reflector PAR38 Gimbal

CAT NO.	SPECIFICATIONS
EL477CT5W,	18W, 1200 lm,
B, C	2700K - 5000K CCTSWITCH



## Round Adjustable Baffle PAR38 Gimbal

CAT NO.	SPECIFICATIONS
EL476CT5W, B, BZ	18W, 1200 lm, 2700K - 5000K



## 6" Round Reflector Insert with 5-CCT Switch & 3-Lumen Switch

CAT NO.	SPECIFICATIONS
EL637CT5W, BB	14W, 18W, 24W, 1000 - 1500 - 2000 lm,
	2700K - 5000K CCTSWICE

\*Finishes:  $\mathbf{W}$  - All White,  $\mathbf{B}$  - Black,  $\mathbf{B}$  - Black w/White Ring  $\mathbf{BZ}$  - All Bronze,  $\mathbf{C}$  - Chrome w/White Ring



For use with Dedicated 6" IC LED Housings

## 6" Cedar™ LED Light Engines



E610R Finishes: (W, B, BZ, C, G, H)



E612R Finishes: (W, B, BZ, C, G, H)



E614R Finishes: (W, B, BZ)



Round Adjustable Baffle E616R Finishes:

(W, B, BZ)

Round Adjustable Reflector

E617R Finishes: (W, B, BZ, C, H)

PRODUCT NUMBER BUILDER											
6" LED Module & Driver	Style		Lumens				Color Temperature		Finish		
E6	8 8							10			
	10R	Round Reflector	08	850 lm (10.5W)		27	2700K	98	W	All White	
	12R	Round Drop Glass	12	1250 lm (15.7W)		30	3000K		В	Black w/White Ring	
	14R	Round Baffle				35	3500K		ΒZ	All Bronze	
	16R	Round Adjustable Baffle				40	4000K	8	С	Chrome w/White Ring	
	17R	Round Adjustable Reflector				50	5000K	8	G	Gold w/White Ring	
						SD	Sunset Dimming		Н	Haze w/White Ring	



For use with Dedicated 6" IC LED Housings

## 6" Ply™ 120/277V LED Inserts



Round Insert with 5-CCT and 3-Lumen Switch

EL685CT5D Finishes: (W, BB, CW, HW)



Round Insert

EL695 Finishes: (DCW)

\*Finishes: W - All White, BB - All Black, H - All Haze, HW - Haze w/White Ring

\*Must be used with PLY™ Housings for 0-10V dimmability (EL770ICDXA, EL770RICDXA, EL76FICDXA, EL760ICDXA, EL760RICDXA).

With non-ply housing this is non-dimmable, 120-277V input only.

## 6" Ply™ 120/277V Adjustable LED Inserts

#### **ACCESSORIES**



Round Adjustable Pull Down

EL697 Finishes: (DXW, DXB, DXBZ) Interchangeable Lens (For EL697 Series only)

**EP710C** 20° Beam **EP712C** 60° Beam

PRODUCT NUMBER BUILDER										
6" 120/277V Adjustable LED Inserts EL6	Style			Color Temperature			Finish			
	97	Round Adjustable	_	27D	2700K (850 lm)		DXW	All White		
				30D	3000K (900 lm)		DXB	All Black		

\*Must be used with PLY™ Housings for 0-10V dimmability (EL770ICDXA, EL770RICDXA, EL76FICDXA, EL760ICDXA, EL760RICDXA).
With non-ply housing this is non-dimmable, 120-277V input only.

## 6" Accessories



**Emergency Battery Backup** 

CAT NO. SPECIFICATIONS
KEM-LD5 8W, 120/277V



Fire Cover

CAT NO. SPECIFICATIONS
FIRECVR 9 3/4" H x 17" O.D.



Fire Enclosure

**CAT NO. SPECIFICATIONS**FIREENCL 20 %" L x 14 %" W
FIREENCL-S Shallow,

16" L x 14 3/8" W



Mica Fire Tape

CAT NO. SPECIFICATIONS
FIRETAPE 3/4" W x 16' L



# Dimmer Compatibility Chart for The Standard Poplar™ System

## For Reference Only

Testing conducted by ELCO Lighting is not a substitute for and does not imply certification by an independent laboratory or any other standards certification. Refer to manufacturer specifications for more detailed information on product certifications and standards. Consult the dimmer manufacturer prior to installation to ensure compatibility.

Manufacturer	Product	Part Number	Dimmed Light Output Range
Leviton	SureSlide® Electro-Mechanical Incandescent Slide Dimmer, 600W, 120 VAC 60Hz, Single-Pole	6631	8% - 100%
	SureSlide® 600W, 120 VAC 60Hz, SureSlide Preset Electro-Mechanical Incandescent Slide Dimmer	6633	9% - 100%
	Trimatron Deluxe 3-Way Electro-Mechanical Incandescent Rotary Dimmer with Push ON/OFF	6683-IW	9% - 100%
	IllumaTech Preset Electro-Mechanical, 600W, 120VAC 60Hz, Single-Pole & 3-Way Incandescent Slide Dimmer, LED Locator	IPI06-1LZ	8% - 100%
	Ariadni® 600W 3-Way Incandescent/Halogen Dimmer	AY-603P	8% - 100%
	Ariadni® C·L Single Pole/3-Way Dimmer. 150W Max for LED/CFL or 600W Incandescent/Halogen	AYCL-153P	5% - 100%
	Ariadni® 600W Single Pole, Magnetic Low Voltage Dimmer	AYLV-600P	7% - 100%
	Skylark Contour® Single Pole/3-Way Incandescent/Halogen or Magnetic Low Voltage, Preset Dimmer	CT-103P	6% - 100%
	Skylark Contour® C·L, Single Pole/3-Way Dimmer. 150W Max LED/CFL or 600W Incandescent/Halogen	CTCL-153P	5% - 100%
	Diva® Series Single Pole Dimmer	DV-600P	10% - 100%
Lutron	Diva® (gloss) 3-Way, Electronic Low Voltage Dimmer	DVELV-303P	5% - 100%
	Maestro® C·L Single Pole/3-Way/Multi-Location Dimmer. 150W Max for LED/CFL, or 600W Incandescent/Halogen	MACL-153M	3% - 100%
	Maestro® (Gloss) Single Pole/Multi-Location, Electronic Low Voltage Dimmer	MAELV-600	6% - 100%
	Skylark® Series 600W Single Pole	S-600P	10% - 100%
	Skylark® C·L Single Pole/3-Way Dimmer. 150W Max for LED/CFL or 600W Incandescent/Halogen	SCL-153P	5% - 100%
	Skylark® 300W, Single Pole, Electronic Low Voltage, Preset Dimmer	SELV-300P	4% - 100%

<sup>\*</sup>NOTE: Refer to dimmer manufacturer's documentation for installation instructions and circuit details

Disclaimer: Minimum and maximum loads for LEDs and CFLs are given in number of lamps and may vary depending on the lamp being used. Testing conducted by ELCO Lighting is not a substitute for and does not imply certification by an independent laboratory or any other standards certification. Refer to manufacturer specifications for more detailed information on product certifications and standards.

2042 E. Vernon Ave. Vernon CA 90058 Tel 323.231.2600 Fax 323.231.3200 elcolighting.com