

Fixture type:	
Date:	

# Pex™ 4" Round Deep Reflector

Pex™ Precision die-cast trims with twist-&-lock system for easy Koto™ Module installation



#### **Features**

- 4" Round Deep Reflector.
- Convenient twist-lock design for easy installation.
- Lamp: Koto™ LED Module.
- Wet location rated.

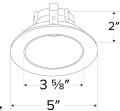
#### **Technical Details**

**Construction:** Diecast aluminum with a powder coated finish.

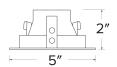
**Installation:** Twist-lock design allows for easy mounting onto the Koto™ LED

Module.

Lamp: Koto™ LED Module.







#### **Options**



Black with White Chrome with White Haze with White Ring Trim Trim

#### **Product Numbers**

Item	Finish	
ELK4118W	All White	
ELK4118BB	All Black	
ELK4118BZ	All Bronze	
ELK4118B	Black with White Trim	
ELK4118C	Chrome with White Trim	
ELK4118H	Haze with White Trim	

#### Product Number Builder Example: ELK4118W

Pex™ 4" Round Deep Reflector

Finish

**ELK4118** 

- W All White
- BB All Black
- BZ All Bronze
- B Black with White Trim
- C Chrome with White Trim
- H Haze with White Trim

# **Compatible** Products



**ACCESSORIES** 

18° Lens

25°Lens

38° Lens

60°Lens

Snoot L50W White

L50B Black

For use with 4" Koto™ Twist-&-Lock Trims

### Koto™ LED Module



Koto<sup>™</sup> LED Module ELK07, ELK09, & ELK11

#### PRODUCT NUMBER BUILDER Koto<sup>™</sup> LED Lumens Module ELK

750 lm 950 lm 09 1150 lm

27 2700K 3000K 30 35 3500K 40 4000K SD

Sunset Dimming (For ELK09 & ELK11)

Color

Temperature

# Beam Angle

(blank) 38° lens (Standard) 18° lens 25° lens 60° lens 18° - 50° Adjustable (ELK07 Only)

EP731C\*

EP732C\*

EP733C\* EP734C\*

# **Secondary Optics**

\*EP732C, EP733C, EP734C

Hex Louver L46 Linear Lens L47 Spread Louver L49 Frosted Lens

Color Shifter

\*Standard module includes 38° installed with 25° & 60° field changeable lenses.

### Koto™ LED Module with 5-CCT Switch **Product Number** ELK08CT5 825 lm, 5-CCT, 120V ELK10CT5 1000 lm, 5-CCT, 120V



#### 12V AC Retrofit Koto™ LED Module For retrofitting 4" Bi-Pin

12V AC GU5.3 Housings

#### **Product Number**

**ELK0827-12** 800 lm, 2700K, 12V AC **ELK0830-12** 800 lm, 3000K, 12V AC **ELK08SD-12** 800 lm, Sunset, 12V AC

## 4" Koto™ Dedicated LED ICA Housings



4" ICA Maximum Adjustability Housing **New Construction** 

CAT NO.	SPECIFICATIONS
EL485ICA	Maximum Adjustability



4" ICA Housing Remodel

CAT NO. SPECIFICATIONS EL490RICA 14W, 120V



#### 4" ICA Housing **New Construction**

CAT NO.	SPECIFICATIONS
EL490ICA	14W, 120/277V
EL490ICA-EM5	Emergency Battery Back-up (90 minutes



2-Hour Fire Rated 4" ICA Housing **New Construction** 

CAT NO.	SPECIFICATIONS
FI 48FICA	7 1/2" Height Sound Rated



#### 4" R-60 Spray Foam Insulation Housing **New Construction**

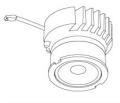
CAT NO.	SPECIFICATIONS	
EL490AJICA	Maximum Adjustability,	
	For use in R60 or	
	Chicago plenum	
	applications	

# **Compatible** Products



For use with 4" Koto™ Twist-&-Lock Trims

## Koto™Architectural LED Light Engine



Koto™ LED Light Engine ELK19 - ELK21

PRODUCT NUMBER BUILDER						
Koto <sup>™</sup> LED Light Engine	Lumens			Color nperature	1	Beam Angle
ELK						
	19	750 - 850 lm	27D	2700K	(blank)	38° lens (Standard)
	21	1100 - 1500 lm	30D	3000K	-S	18° lens
			35D	3500K	-N	25° lens
			40D	4000K	-W	60° lens
			SD	Sunset Dimming (ELK19 Only)	-FC	18° - 50° Adjustable (ELK21 Only)

\*Standard module includes 38° installed with 25° & 60° field changeable lenses

#### ACCESSORIES





L50W White

L50B Black

#### Snoot

EP731C 18° Lens EP732C 25° Lens EP733C 38° Lens EP734C 60° Lens \*EP732C, EP733C, EP734C



#### Secondary Optics

L45 Hex Louver L46 Linear Lens L47 Spread Louver L49 Frosted Lens L51 Color Shifter

## 4" Koto™ Architectural Recessed Housings



4" Maximum Adjustability ICA Housing
Use with ELK21 Series Module
Not for use with ELK19 Series Module
New Construction

CAT NO.	SPECIFICATIONS
E4LK47ICA	1350 lm, 15.7W, 120V, Triac/ELV
E4LK48ICAD	1350 lm, 15.7W, 120/277V, 0-10V/Triac/ELV
E4LK78ICA	1500 lm, 18.9W, 120V, Triac/ELV
E4LK79ICAD	1500 lm, 18.9W, 120/277V, 0-10V/Triac/ELV



4" Shallow Maximum Adjustability ICA Housing 1000 Im (14.7W) w/ELK19 Series Module 1200 Im (14.7W) w/ELK21 Series Module New Construction

CAT NO.	SPECIFICATIONS		
E4LK98ICA	120V, Triac/ELV		
E4LK99ICAD	120/277V, 0-10V/Triac/ELV		



4" Standard ICA Housing 800 Im (11.8W) w/ELK19 Series Module 1000 Im (11.8W) w/ELK21 Series Module New Construction

CAT NO.	SPECIFICATIONS
E4LK87ICA	120V, Triac/ELV
E4LK87ICA-EM1	Emergency Battery Back-Up
E4LK88ICAD	120/277V, 0-10V/Triac/ELV
E4LK88ICAD-EM1	Emergency Battery Back-Up



4" Standard ICA Housing 800 lm (11.8W) w/ELK19 Series Module 1000 lm (11.8W) w/ELK21 Series Module Remodel

CAT NO.	SPECIFICATIONS
E4LK87RICA	120V, Triac/ELV
E4LK88RICAD	120/277V, 0-10V/Triac/ELV



2-Hour Fire Rated 4" ICA Housing 750 lm (11.8W) w/ELK19 Series Module 950 lm (11.8W) w/ELK21 Series Module

New Construction

CAI NO.	SPECIFICATIONS		
ELK93FICA	120V, Triac/ELV		
ELK94FICAD	120/277V. 0-10V/Triac/ELV		