

Project name:	
Fixture type:	
Date:	

Pex™ 4" Round Rotatable Slot Aperture Trim

Pex™ Precision die-cast adjustable trims with twist-&-lock system for easy Koto™ Module installation



Features

- 4" Round Adjustable Phenolic Baffle.
- 45° Adjustability. 358° Rotation.
- 5" O.D.
- Convenient twist-lock design for easy installation.
- Damp Location Rated.
- Lamp: Koto™ LED Module.
- Recommended to be used with Maximum Adjustability Housings.

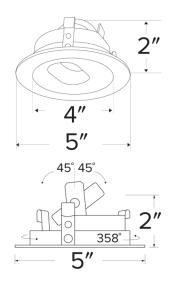
Technical Details

Construction: Diecast aluminum with a powder coated finish.

 $\textbf{Installation:} \ \mathsf{Twist-lock} \ \mathsf{design} \ \mathsf{allows} \ \mathsf{for} \ \mathsf{easy} \ \mathsf{mounting} \ \mathsf{onto} \ \mathsf{the} \ \mathsf{Koto}^{\scriptscriptstyle{\mathsf{TM}}} \ \mathsf{LED} \ \mathsf{Module}.$

Lamp: Koto™ LED Module.

Dimensions



Product Numbers

Item	Finish
ELK4120W	Black Slot with White Trim

Product Number Builder Example: ELK4120W

Pex™ 4″ Round Rotatable Slot Aperture

Finish

ELK4120

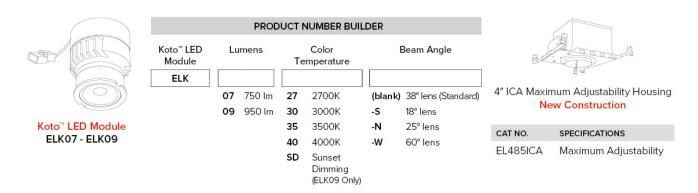
W Black Slot w/ White Trim

Compatible Products

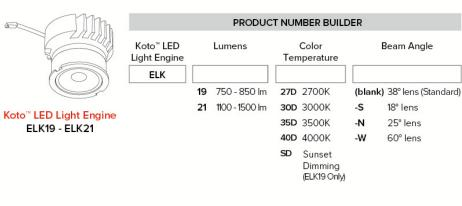


For use with 4" Koto™ Twist-&-Lock Trims

Koto™ LED Module & 4" Dedicated LED ICA Housing



Koto™ Architectural LED Light Engine & 4" Architectural ICA Housings





4" High Lumen Maximum Adjustability ICA Housing 1500 Im (18.9W) w/ELK21 Series Module Not for use with ELK19 Series Module

New Construction

CAT NO.	SPECIFICATIONS		
E4LK79ICAD	120/277V - 0-10V/Triac/ELV		

18º Lens

25º Lens

38º Lens

60° Lens

*EP732C, EP733C, EP734C Included

EP731C

EP732C

EP733C

EP734C



4" Shallow Maximum Adjustability ICA Housing 850 Im (14.7W) w/ELK19 Series Module 1100 Im (14.7W) w/ELK21 Series Module New Construction

CAT NO.	SPECIFICATIONS
E4LK98ICA	120V - Triac/ELV
E4LK99ICAD	120/277V - 0-10V/Triac/ELV

60°

ACCESSORIES FOR KOTO" LED MODULE & KOTO" ARCHITECTURAL LED LIGHT ENGINE Reflectors EP735C 15° EP736C 25° EP737C 38° L45 Hex Louver L46 Linear Louver L47 Spread Louver

EP738C