

Features

Housinas

•

• 5″ Sq.

•

•

•

• 4" Square Adjustable Phenolic Baffle 45° Adjustability. 358° Rotation

Damp Location Rated

**Technical Details** 

Lamp: Koto<sup>™</sup> LED Module.

Lamp: Koto<sup>™</sup> LED Module

Convenient twist-lock design for easy installation

Recommended to be used with Maximum Adjustability

Construction: Diecast aluminum with a powder coated finish.

Installation: Twist-lock design allows for easy mounting onto the Koto<sup>™</sup> LED Module.

Project name:

Fixture type:

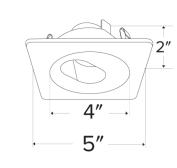
Date:

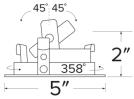
# Pex<sup>™</sup> 4" Square Adjustable **Slot Rotatable Aperture Trim**

Pex™ Precision die-cast adjustable trims with twist-&-lock system for easy Koto™ Module installation



### Dimensions





### **Product Numbers**

Item	Finish
ELK4220W	Black Slot with White Trim

Finish

#### Product Number Builder Example: ELK4220W

Pex<sup>™</sup> 4″ Square Slot Rotatable Aperture

W Black Slot w/ White Trim

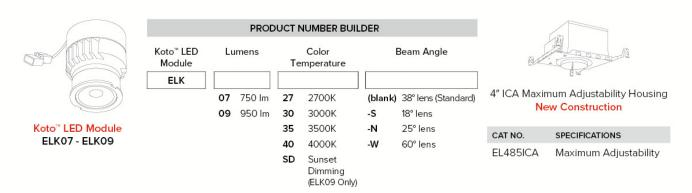
ELK4220

# **Compatible** Products



For use with 4" Koto<sup>™</sup> Twist-&-Lock Trims

## Koto<sup>™</sup> LED Module & 4" Dedicated LED ICA Housing



## Koto<sup>™</sup> Architectural LED Light Engine & 4″ Architectural ICA Housings

