

Project name:	
Fixture type:	
Date:	

# **Pex™ 4" Square Adjustable Pinhole**

Pex™ Precision die-cast adjustable trims with twist-&-lock system for easy Koto™ Module installation



#### **Features**

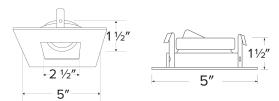
- 35° tilt (for EL485ICA), 25° tilt (for EL490 Series).
- 30° tilt with E3LK Series (Architectural Koto™ Module & Housings)
- 5″ Sq.
- Convenient twist-lock design for easy installation.
- Damp Location Rated.
- Lamp: Koto™ LED Module.

#### **Technical Details**

Construction: Diecast aluminum with a powder coated finish.

 $\textbf{Installation:} \ \mathsf{Twist\text{-lock}} \ \mathsf{design} \ \mathsf{allows} \ \mathsf{for} \ \mathsf{easy} \ \mathsf{mounting} \ \mathsf{onto} \ \mathsf{the} \ \mathsf{Koto}^{\scriptscriptstyle{\mathsf{TM}}} \ \mathsf{LED} \ \mathsf{Module}.$ 

Lamp: Koto™ LED Module.



**Dimensions:** 

#### **Options**



#### **Product Numbers**

Item	Finish
ELK4227W	All White
ELK4227B	Black with White Trim
ELK4227BB	All Black
ELK4227BZ	All Bronze
ELK4227H	Haze with White Trim

### Product Number Builder Example: ELK4227W

Pex™ 4" Square Adjustable Pinhole

Finish

ELK4227

W All White

B Black Ref. / White Trim

**BB** All Black

**BZ** All Bronze

H Haze/White Trim

# **Compatible** Products

Module

ELK



For use with 4" Koto™ Twist-&-Lock Trims

## Koto™ LED Module



Koto<sup>™</sup> LED Module ELK07, ELK09, & ELK11

#### PRODUCT NUMBER BUILDER Koto<sup>™</sup> LED Lumens Color

750 lm 950 lm 09

27 2700K 30 3000K 1150 lm 35 3500K 40 4000K

Temperature

SD Sunset Dimming (For ELK09 & ELK11)

## Beam Angle

(blank) 38° lens (Standard) 18° lens 25° lens 60° lens 18° - 50° Adjustable

(ELK07 Only)

#### **ACCESSORIES**





Snoot

L50B Black

## L50W White

EP731C\* 18° Lens EP732C\* 25°Lens 38° Lens EP733C\* EP734C\* 60°Lens \*EP732C, EP733C, EP734C



#### **Secondary Optics**

Hex Louver L46 Linear Lens L47 Spread Louver L49 Frosted Lens Color Shifter

> \*Standard module includes 38° installed with 25° & 60° field changeable lenses.





#### 12V AC Retrofit Koto™ LED Module

For retrofitting 4" Bi-Pin 12V AC GU5.3 Housings

#### **Product Number**

ELK0827-12 800 lm, 2700K, 12V AC **ELK0830-12** 800 lm, 3000K, 12V AC **ELK08SD-12** 800 lm, Sunset, 12V AC

## 4" Koto™ Dedicated LED ICA Housings



4" ICA Maximum Adjustability Housing **New Construction** 

SPECIFICATIONS CAT NO. EL485ICA Maximum Adjustability



#### 4" ICA Housing **New Construction**

CAT NO. SPECIFICATIONS EL490ICA 14W, 120/277V EL490ICA-EM5

**Emergency Battery** Back-up (90 minutes)



4" R-60 Spray Foam Insulation Housing **New Construction** 

CAT NO.	SPECIFICATIONS
EL490AJICA	Maximum Adjustability, For use in R60 or Chicago plenum applications



4" ICA Housing Remodel

CAT NO. SPECIFICATIONS EL490RICA 14W, 120V



2-Hour Fire Rated 4" ICA Housing **New Construction** 

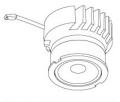
CAT NO.	SPECIFICATIONS
FI 48FICA	71/2" Height Sound Rated

# **Compatible** Products



For use with 4" Koto™ Twist-&-Lock Trims

## Koto™Architectural LED Light Engine



Koto™ LED Light Engine ELK19 - ELK21

PRODUCT NUMBER BUILDER						
Koto <sup>™</sup> LED Light Engine	Lumens		Color Temperature		Beam Angle	
ELK						
	19	750 - 850 lm	27D	2700K	(blank)	38° lens (Standard)
	21	1100 - 1500 lm	30D	3000K	-S	18° lens
			35D	3500K	-N	25° lens
			40D	4000K	-W	60° lens
			SD	Sunset Dimming (ELK19 Only)	-FC	18° - 50° Adjustable (ELK21 Only)

\*Standard module includes 38° installed with 25° & 60° field changeable lenses

#### **ACCESSORIES**





Snoot

L50W White

L50B Black

EP731C 18° Lens EP732C 25° Lens EP733C 38° Lens EP734C 60° Lens \*FP732C FP733C FP734C

#### **Secondary Optics**

Hex Louver Linear Lens Spread Louver Frosted Lens Color Shifter

## 4" Koto™ Architectural Recessed Housings




4" Maximum Adjustability ICA Housing Use with ELK21 Series Module Not for use with ELK19 Series Module **New Construction** 

CAT NO.	SPECIFICATIONS
E4LK47ICA	1350 lm, 15.7W, 120V, Triac/ELV
E4LK48ICAD	1350 lm, 15.7W, 120/277V, 0-10V/Triac/ELV
E4LK78ICA	1500 lm, 18.9W, 120V, Triac/EL
E4LK79ICAD	1500 lm, 18.9W, 120/277V, 0-10V/Triac/ELV



4" Shallow Maximum Adjustability ICA Housing 1000 lm (14.7W) w/ELK19 Series Module 1200 lm (14.7W) w/ELK21 Series Module **New Construction** 

CAT NO.	SPECIFICATIONS		
E4LK98ICA	120V, Triac/ELV		
E4LK99ICAD	120/277V, 0-10V/Triac/ELV		



4" Standard ICA Housing 800 lm (11.8W) w/ELK19 Series Module 1000 lm (11.8W) w/ELK21 Series Module **New Construction** 

CAT NO.	SPECIFICATIONS
E4LK87ICA	120V, Triac/ELV
E4LK87ICA-EM1	Emergency Battery Back-Up
E4LK88ICAD	120/277V, 0-10V/Triac/ELV
E4LK88ICAD-EM1	Emergency Battery Back-Up



4" Standard ICA Housing 800 lm (11.8W) w/ELK19 Series Module 1000 lm (11.8W) w/ELK21 Series Module Remodel

CAT NO.	SPECIFICATIONS		
E4LK87RICA	120V, Triac/ELV		
E4LK88RICAD	120/277V, 0-10V/Triac/ELV		



2-Hour Fire Rated 4" ICA Housing 750 lm (11.8W) w/ELK19 Series Module 950 lm (11.8W) w/ELK21 Series Module **New Construction** 

CAT NO.	SPECIFICATIONS
ELK93FICA	120V, Triac/ELV
ΕΙ Κ94ΕΙΟΔΟ	120/277V 0-10V/Triac/FLV