

Project name:	
Fixture type:	
Date:	

Pex™ 4" Round Trimless Adjustable Baffle Trim

Pex™ Precision die-cast trims with Twist-&-Lock system for easy tool-free installation



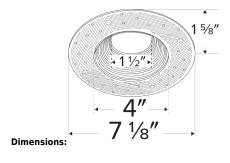
Features

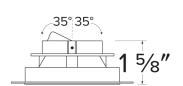
- 4" Trimless Baffle.
- Spackle frame included.
- 35° Adjustability.
- Convenient twist-lock design for easy installation.
- Damp Location Rated.
- Lamp: Koto™ LED Module.

Technical Details

Installation: Twist-lock design allows for easy mounting onto the Koto™ LED Module.

Lamp: Koto™ LED Module.





Options



Product Numbers

Item	Finish
ELK434W	All White
ELK434B	All Black
ELK434BZ	All Bronze

Product Number Builder Example: ELK434W

Pex™ 4″ Trimless Baffle Finish

ELK434

W All White

B All Black

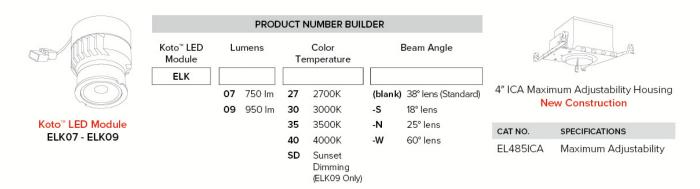
BZ All Bronze

Compatible Products

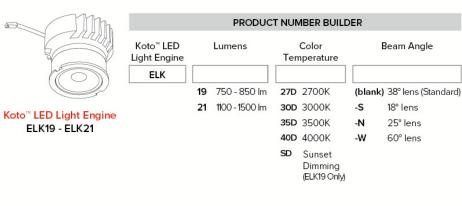


For use with 4" Koto™ Twist-&-Lock Trims

Koto™ LED Module & 4" Dedicated LED ICA Housing



Koto™ Architectural LED Light Engine & 4" Architectural ICA Housings





4" High Lumen Maximum Adjustability ICA Housing 1500 Im (18.9W) w/ELK21 Series Module Not for use with ELK19 Series Module

New Construction

CAT NO.	SPECIFICATIONS
E4LK79ICAD	120/277V - 0-10V/Triac/ELV



4" Shallow Maximum Adjustability ICA Housing 850 Im (14.7W) w/ELK19 Series Module 1100 Im (14.7W) w/ELK21 Series Module

New Construction

CAT NO.	SPECIFICATIONS
E4LK98ICA	120V - Triac/ELV
E4LK99ICAD	120/277V - 0-10V/Triac/ELV

ACCESSORIES FOR KOTO " LED MODULE & KOTO " ARCHITECTURAL LED LIGHT ENGINE



EP731C 18° Lens EP732C 25° Lens EP733C 38° Lens EP734C 60° Lens

*EP732C, EP733C, EP734C Included

Reflect

EP735C 15° EP736C 25° EP737C 38° EP738C 60°







Secondary Optics

L45 Hex Louver L46 Linear Louver L47 Spread Louver