Project	(	Catalog #	Туре	
Prepared by	,	Notes	Date	



# Interactive Menu

- Order Information page 2
- Product Specifications page 2
- Photometric Data page 4
- Product Warranty

# Product Certification



Residential



**Typical Applications** 

Canless Installation

**HALO** 



QuickLink | LT4-DM Phase Cut

Halo QuickLink Low Voltage Lighting Kit





Refer to ENERGY STAR® Certified Products List.
Can be used to comply with California Title 24 High Efficacy requirements
Certified to California Appliance Efficiency Database under JA8.

# **Product Features**







## **Top Product Features**

- · Single driver powers multiple LED fixtures connected by low voltage cable
- Selectable CCT: 2700K, 3000K, 3500K, 4000K, 5000K
- Direct mount does not require recessed housing or junction box
- · 120V input, dimmable down to 10% with select phase cut dimmers
- · Perfect for new construction or remodel work
- · Power supply and LED units are IC rated

# Quick 1 Link Low Voltage Kit









#### Order Information

SAMPLE ORDER NUMBER: (1) LTQL4069S1EDM-4PK, (2) LTQL4069S1EDM

Purchase kit and additional fixtures separately.

#### **Low Voltage Lighting Kit**

Kit includes (1) 70W low voltage remote driver, 35ft of low voltage CM cable, (4) LTQL4 fixtures

Model	Lumens	CRI/CCT	Driver	Installation	Kit Size
Model	Lumens	CRI/CCT	Driver	Installation	Kit Size
LTQL4 = 4-inch LT QuickLink Low Voltage Lighting	<b>06</b> = 600 lumens (nominal)	9S = 90 CRI min, 5-color selectable CCT	1E = 120V, phase cut 5% dimming	DM = Direct mount canless installation	-4PK = 4 pack kit including driver
Notes	Notes	Notes	Notes	Notes	Notes

#### Additional Fixtures(1)

Driver NOT included. Connect additional fixtures to Low Voltage Lighting Kit.

Model	Lumens	CRI/CCT	Driver	Installation
Model	Lumens	CRI/CCT	Driver	Installation
LTQL4 = 4-inch LT QuickLink Low Voltage Lighting	<b>06</b> = 600 lumens (nominal)	9S = 90 CRI min, 5-color selectable CCT	1E = 120V, phase cut 5% dimming	DM = Direct mount canless installation
Notes	Notes	Notes	Notes	Notes

(1) Maximum 8 fixtures per driver.

#### Accessories

	Accessories					
	Mounting Frames <sup>(2)</sup> HL4RSMF = 4" round and square mounting frame					
ſ	Notes					
	(2) Due to its size, the QuickLink Remote Driver must mount to the building structure, not a mounting frame.					

Fixture Count					
Model	Watts per Downlight	Max Downlights			
LT-DM 4" Phase Cut	7.0 W	8			

## **Product Specifications**

#### Modules

- Module construction includes LED Array, heat sink, reflector, lens, splay and trim ring.
- Regressed splay
- Heat sink designed to conduct heat away from the LED Array

#### Gaskets

 Closed cell gasket achieves restrictive airflow requirements without additional caulking

#### **LED Array**

- Plurality of mid power LED's provides a uniform source with high efficiency and long life
- 90 color rendering index (CRI) minimum; R9 greater than 50 provides high color rendering
- Field selectable color temperature, select 2700K, 3000K, 3500K, 4000K or 5000K CCT; color accuracy within 4 SDCM
- Meets ENERGY STAR® color angular uniformity requirements

#### **Optical Assembly**

- Regressed lens
- · Impact-resistant polycarbonate
- Convex form and lamp-like appearance
- · Diffuse for even illumination

#### **Junction Box**

- Pre-galvanized steel driver/junction box with captive hinged junction box cover
- Hinged junction box for easier installation into ceiling plenum
- Three 1/2" conduit pry-outs
- Two Slide-N-Side™ non-metallic (NM) wire traps allows wiring outside the box
- Accepts NM cable types: 14-2, 14-3, 12-2, 12-3 (U.S.) and 14-2, 14-3, 12-2 (Canadian)
- Three 4-port push wire nuts with clear caps for quick and reliable mains voltage connections
- Integral mounting holes facilitate direct mounting to building structure

#### **Driver**

- 70W 120V, providing noise free operation
- Continuous flicker-free dimming down to 10% with select phase cut dimmers
- Inline electrical quick connect provides low voltage connection to fixture fitting

#### Installation

- · Can be installed in 1/2" to 1-1/4" thick ceilings
- Heat treated springs hold fixture fitting securely in the ceiling
- Halo QuickLink Quick Connectors allow for quick installation of additional fixtures

#### Compliance

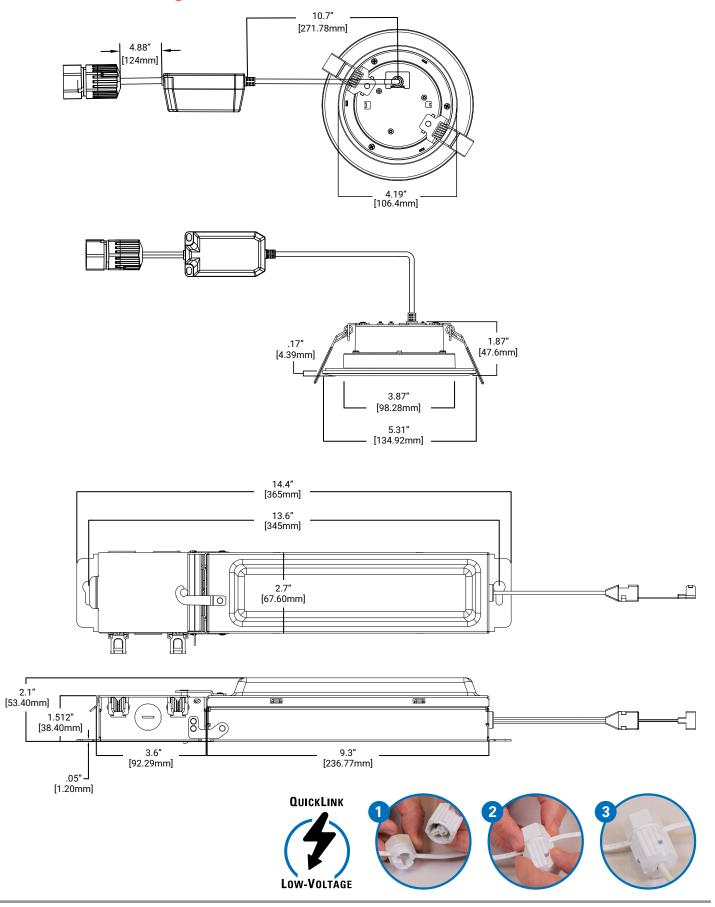
- · UL Certified for US and Canada
- NOTE: Not for use in direct contact with spray foam insulation, reference NEMA LSD57-2013
- Wet location listed and IP44 ingress protection
- Air-tite per ASTM-E283-04
- Suitable for use in clothes closets when installed in accordance with the NEC 410.16 spacing requirements
- EMI/RFI emissions per FCC 47CFR Part 15 consumer limits
- Contains no mercury or lead and RoHS compliant
- Photometric testing in accordance with IES LM-79-08
- Lumen maintenance projections in accordance with IES LM-80-08 and TM-21-11
- Compliant with California Title 24 High Efficiency LED under JA8, reference Modernized Appliance Efficiency Database System (MAEDBS) for 2019 JA8 High Efficacy Lighting
- ENERGY STAR® certified (reference "Certified Light Fixtures" database)

#### Warranty

 Five year limited warranty, consult website for details. www.cooperlighting.com/legal

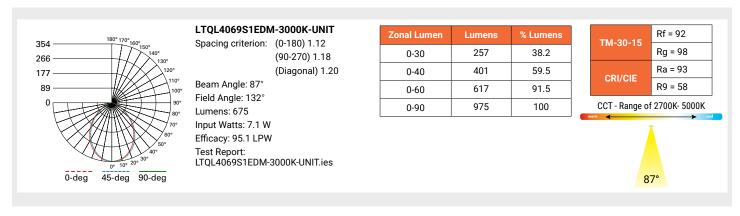


# **Dimensional and Mounting Details**





#### **Photometric Data**



Note: Lumen output may decrease based on distance from power supply and quantity of LED heads used.

# **Energy Data - 4 Pack Kit**

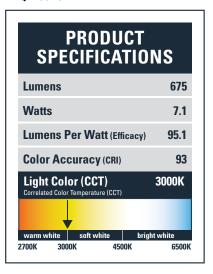
Lumens	2700 lm @ 3000K		
Input Voltage	120V		
Input Current	0.29 (A)		
Input Power	34 (W)		
Efficiency	78.7 (LPW)		
Inrush (A)	14 A @ 700 μS		
THD	≤ 20%		
PF:	≥ 0.9		
T Ambient	-30 - +40°C		
Sound Rating	≤ 22 dba		

LTQL4069S1EDM - Individual Fixture							
CCT Watts Lumens LPW CRI							
	2700K	7.1	625	88.0	92		
Individual	3000K	7.1	675	95.1	93		
Downlight	3500K	7.2	700	97.2	94		
650LM	4000K	7.2	715	99.3	94		
	5000K	7.2	715	99.3	93		

LTQL4069S1EDM-4PK - System						
	CRI					
	2700K	34.6	2500	72.3	93	
	3000K	34.3	2700	78.7	94	
4PK-System 2600lm	3500K	34.3	2800	81.6	94	
	4000K	34.4	2860	83.1	94	
	5000K	35.1	2860	81.5	92	

# **Product Specifications**

#### LTQL4069S1EDM





Cooper Lighting Solutions 1121 Highway 74 South Peachtree City, GA 30269 P: 770-486-4800

www.cooperlighting.com