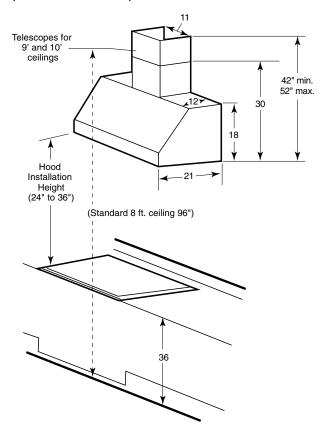


JV936D – GE Profile™ 30" Designer Hood

Installed above a cooktop (shown with optional chimney kit) (Dimensions in inches)

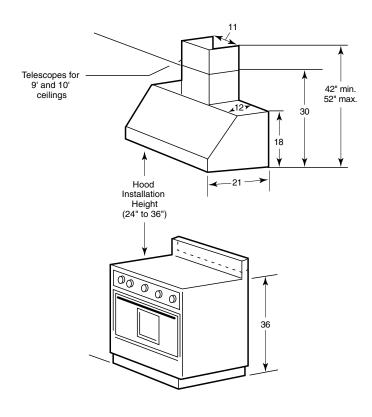


Note: Typical overhead cabinets are 12" deep. For cabinets of greater depth, place spacer of non-combustible material behind hood.

Specification Revised 5/04

220955

Installed above a range (shown with optional chimney kit) (Dimensions in inches)



Installation Information:

Before installing, consult Use & Care/installation instructions packed with product for current dimensional data.

Optional Kits for 30" Designer hoods

JXBF30SS—30" Commercial Filter JXCHSS—Stainless Chimney Kit

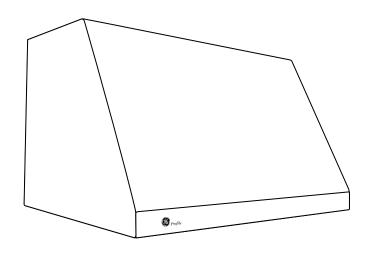
| Amp Rating | |
|------------|-----|
| 120V | 3.9 |



For answers to your Monogram,® GE Profile™ or GE® appliance questions, visit our website at GEAppliances.com or call GE Answer Center® service, 800.626.2000.



JV936D – GE Profile[™] 30" Designer Hood



Features and Benefits

- 30" Cooktop
- 600 CFM Rating
- 4-Speed Fan Control
- Dual Halogen Lighting (Off/High/Night)
- Dishwasher Safe Filter Cleaning
- Hidden Controls
- 7 Sones Rating
- 7" Round Duct Size (Vertical Only)
- Model JV936DSS Stainless steel